

[-05

121SH

Water Diversion Valve

RA'

DR DUAL Check Valve

Hydraulically Operated
Solid Brass Construction
Built-in Dual Check Valves

AgguaSaver

0

Ô

DR

2





acquasaver.com.au

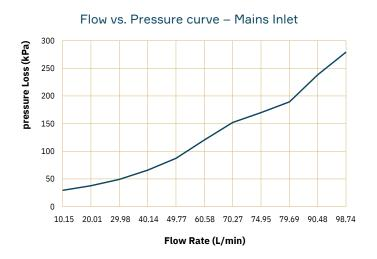


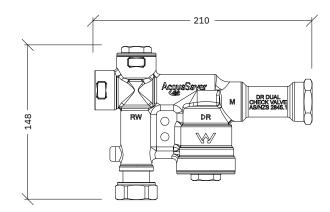
The AcquaSaver[®] Valve is a fully automatic mechanical rainwater/mains water changeover device designed for pressure pump supply systems for harvesting rainwater for the toilet, laundry and household applications with automatic mains backup.

It is suitable for up to 2 toilets and washing machine and an extra tap outlet.

Features

- Easy to install
- Patent design
- Solid Brass mounting bracket (optional)
- ✓ Watermark approved to WMTS-477:2016
- ✓ Does not require regular maintenance
- ✓ No electrical consumption No electronic components
- ✓ Solid brass construction Fully weatherproof Built to last
- ✓ Suitable for any pressure pump with sufficient head pressure
- Can be mounted in any position
- Dual Outlets
- ✓ Built-in dual check valve for backflow prevention
- ✓ 3 Year warranty

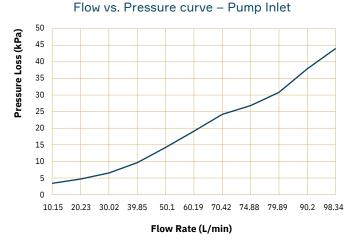




Specifications

Max Mains Pressure	1000 KPa
Min Pump pressure	350 KPa
Max Flow Rate	100 LPM
Max Water Temperature	50° C
Min Water Temperature	0° C *
Pump Inlet	25mm 1" BSP F
Mains Water in	25mm 1" BSP F
Outlets	25mm 1" BSP F
Weight	1.6 KG

*Ensure proper protection against freezing weather. Complies to AS/NZS 3500.1 when installed by a licensed plumber.



Available from:





acquasaver.com.au